THE TREASURY

OUR VISION

To be recognised as a modern organisation providing financial services of international standard

OUR MISSION

Supporting effective public financial management through the delivery of quality accounting, cash management and payment services

OUR CORE VALUES

Integrity - We value our role as an organisation providing an array of services and are committed to perform our duties in accordance with the highest standards of conduct and ethics

Customer Orientation - We consider our customers as partners in our mission and consistently strive to anticipate their needs and meet their expectations

Team Spirit - We foster continuous learning and believe that the best results stem from our collective talents and experiences

Innovation - We continuously improve our processes by embracing new and better ways of doing our work

Eco-friendly - We conduct our business in an environmentally responsible manner

REPORT OF THE ACCOUNTANT-GENERAL

1.0 OVERVIEW

The Accountant-General is the administrative head of the Treasury, which operates under the aegis of the Ministry of Finance and Economic Development.

The key responsibilities of the Accountant-General are:-

- to maintain the accounts of government, to prepare annual financial statements and to ensure that accounting systems respond to government's needs for the proper processing, recording and accounting of financial transactions and for financial reporting;
- (ii) to monitor the cash flow positions of government and to ensure that adequate funds are available to meet government's payment obligations in the most cost-effective way;
- (iii) to manage the dispensing of loans and passage benefits to government employees, as well as the payment of public service pensions and other retiring allowances, in accordance with prescribed rules, laws and regulations; and
- (iv) to operate as government's main payment centre and to ensure that all payments of government are executed efficiently and in a timely manner.

The Finance and Audit Act requires the Accountant-General to prepare annual financial statements showing the financial position of the Republic of Mauritius as at close of every fiscal year. For the fiscal year 2015 - 2016, the accounts were closed on 30 September 2016 and the financial statements were submitted to the Director of Audit within the period prescribed under the Finance and Audit Act.

One of the medium to long term goals of the Treasury is to "develop and implement a public accounting and financial reporting framework benchmarked with international best practices". As part of our strategy to achieve this goal we have decided to implement an accrual based accounting framework consistent with International Public Sector Accounting Standards (IPSAS). The overarching objective of the envisioned accounting and financial reporting framework is to improve transparency, accountability, and decision-making through the production and publication of financial statements that provide more information on the assets and liabilities of government. Implementation will be based on a phased approach under which the content and the coverage of the financial statements will expand progressively.

The Treasury has also embarked on the development of a computerised Fixed Asset Register that will enable online recording of physical assets by Ministries and Departments as from July 2017. The Fixed Assets Register will serve as a tool for assets management and also as the basis for the reporting of non-financial assets in the financial statements of government.

2.0 FINANCIAL HIGHLIGHTS

During the year under review, the accumulated deficit of the Consolidated Fund stood at Rs 48,439.7 M. Total public sector debt amounted to Rs 274,395.0 M compared to Rs 251,788.4 M in 2015.

Total revenue amounted to Rs 114,753.4 M compared to the original estimates of Rs 113,924.8 M. Revenue from taxes accounted for about 68% of the total revenue.

On the expenditure side, the original estimates amounted to Rs 120,645.0 M and actual expenditure was Rs 112,833.8 M. Public Order and Safety, Health, Education and Social Protection accounted for about 56 % of the total government expenditure while debt servicing represented 14%.

2.1 SUMMARY OF FINANCIAL HIGHLIGHTS

Table 1 - Summary of Financial Highlights

	2015 (JANUARY- JUNE)	FOR THE FINANCIAL YEAR 2015 - 2016	
	ACTUAL	ESTIMATES	ACTUAL
	Rs'M	Rs'M	Rs'M
REVENUE	55,500.1	113,924.8	114,753.4
Expenditure	57,974.0	120,645.0	112,833.8
CONSOLIDATED FUND- DEFICIT	52,805.2	-	48,439.7
Public sector Debt	251,788.4	-	274,395.0

2.2 FINANCIAL ANALYSIS

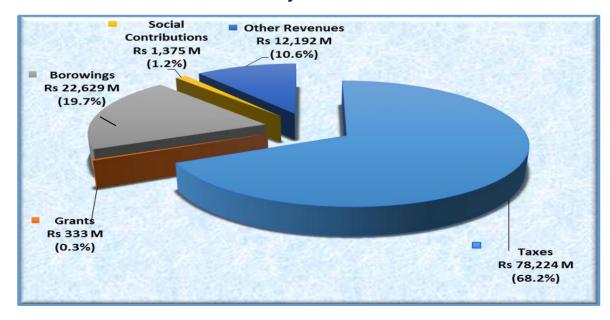
2.2.1 REVENUE AND EXPENDITURE

During the year under review, actual revenue and expenditure amounted to Rs 114,753.4 M and Rs 112,833.8 M respectively. Detailed statements of revenue and expenditure are included in this report (Statement D and Statement D1).

2.2.1.1 ANALYSIS OF TOTAL REVENUE

The breakdown of total revenue of Rs 114,753.4 M collected during the financial year 2015 - 2016 is illustrated in chart 1 below:

Chart 1- Sources of Government Revenue



The major source of Government revenue is from taxes and represents around 68.2% of the total revenue. The amount of taxes collected was Rs 36,569.4 M for the period of 6 months ended 30 June 2015 and Rs 78,223.7 M in financial year 2015 - 2016. Details of taxes collected are analysed in chart 2 below:

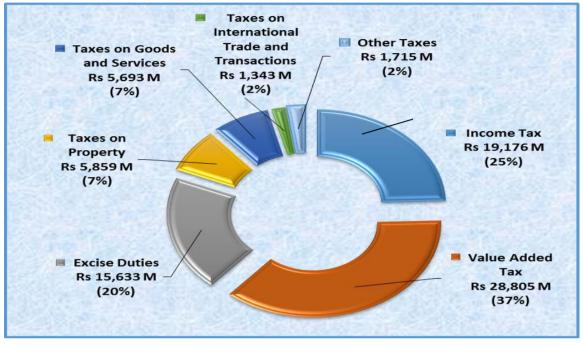


Chart 2- Analysis of Taxes Collected

Value added tax constitutes the main source of tax representing 37% of the total tax collected.

2.2.1.2 ANALYSIS OF TOTAL EXPENDITURE BY ECONOMIC CATEGORIES

The total expenditure for the financial year 2015 - 2016 amounted to Rs 112,833.8 M and is analysed by economic categories in Chart 3 below:

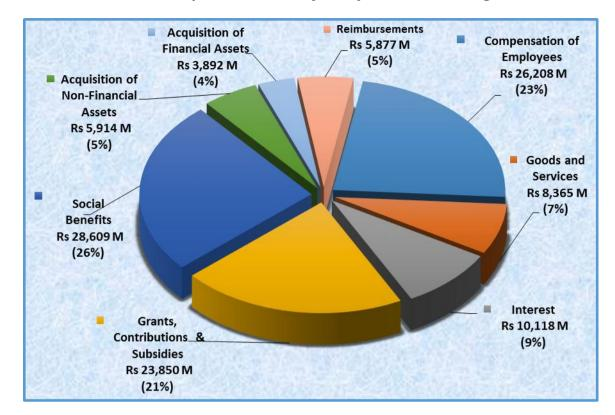


Chart 3- Expenditure classified by Economic Categories

Compensation of employees, grants, social benefits and interest accounted for around 79% of total expenditure.

- *Compensation of Employees* is made up of salaries and allowances paid to employees.
- Goods and Services consist of recurrent expenses incurred and include cost of utilities, fuel and oil, rent, office expenses and maintenance costs.
- Interest represents amount paid on internal and external debts.
- *Grants, Contributions & Subsidies* are current and capital transfers made by the government to international organisations, other general government units and private enterprises.
- Social Benefits include basic retirement pension, social aid and other recurrent expenses.
- Acquisition of Non Financial Assets represents expenditure incurred on the construction and upgrading
 of buildings, roads & infrastructures, acquisition of plant and equipment and acquisition of land.
- Acquisition of Financial Assets includes loans made to statutory bodies, local authorities and other bodies for specific projects and equity participation.
- Reimbursements comprise of loan repayments to foreign governments and lending agencies and redemption of securities issued.

2.2.1.3 GOVERNMENT EXPENDITURE BY FUNCTION

Government expenditure classified by function is provided in Statement AB in the set of financial statements.

Public Order and Safety, Health, Education and Social Protection account for 56% of the total government expenditure. The expenditure for General Public Services amount to 32% of which around 45% relates to debt servicing. This is illustrated in Chart 4 below:

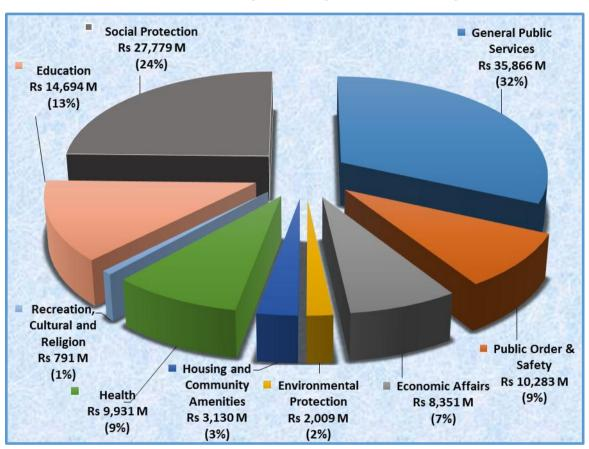


Chart 4- Functional Classification of Government Expenditure

- General Public Services relates to administration of executive and legislative organs, administration of financial and fiscal affairs and services, and administration of external affairs and services.
- Public Order & Safety relates to public order and safety services provided by Government through police services, fire protection services, law courts and prisons.
- *Economic Affairs* include expenditure incurred in respect of general economic, commercial, labour affairs and agriculture, tourism, construction and transport.
- *Environmental Protection* relates to services in respect of waste and waste water management and environmental protection.
- Housing and Community Amenities relate to activities in respect of housing and community development and provision of amenities such as water supply.
- Health covers activities relating to hospital and public health services.
- Recreation, Culture and Religion relate to services provided for recreational, sporting, cultural and religious services.

- *Education* relates to expenditures in connection with provision of pre-primary, primary, tertiary education and others.
- *Social Protection* includes support and facilities provided to the disable persons, old age, children and family of social exclusion.

2.3 CONSOLIDATED FUND

The Finance and Audit Act requires government revenues to be credited to the Consolidated Fund, and for expenditure incurred on the authority of warrants issued by the Minister of Finance and Economic Development, to be charged to the Fund.

The accumulated deficit of the Fund as at 30 June 2016 stood at Rs 48,439.7 M compared to Rs 52,805.2 M as at 30 June 2015.

2.4 PUBLIC SECTOR DEBT

The public sector debt outstanding as at 30 June 2016 stood at Rs 274,395.0 M (Statement J) and is summarised in the table below:

Table 2-Public Sector Debt

Public Sector Debt	Amount Rs'M	% of Total Public Sector Debt
Government Debt	251,259.9	91.57 %
Agencies- Extra Budgetary Units	138.7	0.05 %
Public Enterprise Debt	22,996.4	8.38 %
Total Public Sector Debt	274,395.0	100.00 %

2.4.1 GOVERNMENT DEBT

As at 30 June 2016, Government debt stood at Rs 251,259.9 M, details of which are provided as follows:

Table 3- Government Debt at Nominal Value

Government	Internal	External	Total
	Rs'M	Rs'M	Rs'M
Long Term	113,788.0	53,328.0	167,116.0
Medium Term	49,729.6	7.0	49,736.6
Short Term	34,279.5	127.8	34,407.3
Total	197,797.1	53,462.8	251,259.9

2.4.2 DEBT SERVICING

The cost of servicing of public debt during the year amounted to Rs 16,006.6 M and was made up as follows:

Table 4- Debt Servicing

Daht Camining	Amount	Total Amount
Debt Servicing	Rs'M	Rs'M
Interest:		
External Debt	668.9	
Internal Debt	9,448.9	10,117.8
Capital Repayments:		
External Debt	2,579.0	
Internal Debt	3,298.2	5,877.2
Management/Service Charges		11.6
Total		16,006.6

2.5 LOANS TO STATUTORY BODIES, LOCAL AUTHORITIES & OTHER BODIES

Loans totalling Rs 1,032.5 M were made to statutory bodies, local authorities and other bodies during the year under review. Capital reimbursements and interests received from loanees during the year amounted to Rs 3,119.9 M and Rs 201.8 M

respectively. The balance of such loans outstanding as at 30 June 2016 was Rs 11,790.9 M, details of which are provided in Statement M.

2.6 INVESTMENTS

The breakdown of total value of investments held by Government as at 30 June 2016 is shown in the table below:

Table 5- Details of Investments held by Government

Description	Nominal Value Rs'M	Cost Price Rs'M
Quoted Shares	1,580.9	140.3
Unquoted Shares	12,706.2	12,573.3
Equity Participation	3,925.3	3,925.3
Other Investments *	704.0	704.0
Total	18,916.4	17,342.9

^{*} Other Investments represent deposits with banks.

2.7 SPECIAL FUNDS

The total amount of Special Funds deposited with the Accountant-General as at 30 June 2016 was Rs 7,099.8 M, details of which are provided in Statement H.

3.0 ANNUAL STATEMENTS

Section 19 of the Finance and Audit Act requires the Accountant-General to sign and submit to the Director of Audit, within 6 months of the close of every fiscal year, statements showing fully the financial position of Mauritius on the last day of such fiscal year. Table 6 below gives a list of statements submitted to the Director of Audit.

Table 6 - Annual Statements

STATEMENTS		
A	Statement of Assets and Liabilities.	
AA	Statement of Receipts and Payments	
AB	Statement of Comparison of Budget and Actual Amounts	
В	Abstract Account of Revenue and Expenditure of the Consolidated Fund	
D	Detailed Statement of Revenue of the Consolidated Fund	
D(1)	Detailed Statement of Expenditure by Votes and Sub-Heads of the Consolidated Fund	
DA	Progress Report on Achievements and Performance	
F	Detailed Statement of Investments	
G	Detailed Statement of Advances	
Н	Statement of Special Funds deposited with the Accountant-General	
I	Detailed Statement of Deposits	
J	Statement of Public Sector Debt	
L	Statement of Contingent Liabilities, including details of any Loans, Bank	
	Overdrafts or Credit Facilities Guaranteed by Government	
M	Statement of all Outstanding Loans financed from Revenue	
N	Statement of Arrears of Revenue	
0	Statement of Claims Abandoned	
P	Statement of Losses charged to Expenditure	
Q	Statement of Stores Losses	
R	Tabular Summary of Unallocated Stores	
U	Statement of Foreign Aid Received	
U(1)	Statement of Cash Aid Received from Foreign Countries	

4.0 AUDIT CERTIFICATE

The Finance and Audit Act requires the Director of Audit to submit to the Minister

copies of statements, together with a certificate of audit and a report on all accounts

of the Government within the period prescribed in the Section 20(1) of the Act. The

Act also requires the Minister to lay those documents before the National Assembly.

The Director of Audit has certified that the financial statements have been properly

drawn up so as to show a true and fair view of the financial transactions of the

Republic of Mauritius for the financial year 2015 - 2016 and that they comply with

the Finance and Audit Act.

5.0 ACKNOWLEDGEMENT

I take this opportunity to express my gratitude to the Financial Secretary. I would

also extend my thanks to the Director of Audit, Senior Chief Executives, Permanent

Secretaries, Supervising Officers and the Government Printer for their usual support

and cooperation.

I would like to thank all Treasury staff for their hard work and commitment. I also

wish to put on record their sustained effort to enable the timely preparation and

submission of the statutory financial statements.

C. ROMOOAH

ACCOUNTANT-GENERAL

06 APRIL 2017

AUDIT CERTIFICATE



AUDIT CERTIFICATE OF THE DIRECTOR OF AUDIT ON THE FINANCIAL STATEMENTS OF THE REPUBLIC OF MAURITIUS

I have audited the financial statements of the Republic of Mauritius for the financial year ended 30 June 2016, as required by the Constitution of Mauritius and the Finance and Audit Act.

Responsibility of the Accountant General

The Finance and Audit Act requires the Accountant General to sign and submit to the Director of Audit, statements referred to in Section 19(3), within the period prescribed in Section 19(1) of the Act.

Responsibility of the Director of Audit

My responsibility is to express an opinion on these financial statements based on my audit, and to submit copies of these statements together with a certificate of audit and a report to the Minister responsible for finance, who shall as soon as possible thereafter lay those documents before the National Assembly.

Basis of Opinion

I conducted my audit in accordance with International Standards of Supreme Audit Institutions (ISSAI). An audit includes an examination of the accounts relating to public money, property and other assets of the Republic of Mauritius. It also includes an assessment to satisfy myself that revenue is properly collected and safeguarded by reasonable precautions, that money provided by the National Assembly is used as the National Assembly intended and that financial and accounting instructions are adequate and effective.

I planned and performed my audit so as to obtain all the information and explanations which I considered necessary in order to provide me with sufficient evidence to give reasonable assurance that the statements are free from material misstatements. I believe that the audit provides a reasonable basis for my opinion.

Opinion

Except for matters referred to in my Report of 27 February 2017, in my opinion, the attached financial Statements have been properly drawn up so as to show a true and fair view of the financial transactions of the Republic of Mauritius for the financial year ended 30 June 2016 and comply with the Finance and Audit Act.

Kwee Chow TSE YUET CHEONG (Mrs) Director of Audit

National Audit Office Level 14, Air Mauritius Centre Port Louis Republic of Mauritius

27 February 2017